

Full Year Results 30 June 2011 Michael Hill International Limited



The Year in Review

The Year in Review MH Brand takes on new direction New diamond ranges released MH watch brand expanded I new stores opened Professional Care Plans released

The Year in Review □ Same store sales up 9.2% □ EBIT up 28.4% on previous year to \$45.638m Dividend up 12.5% to 4.5 cents per share Balance sheet in good shape with a 60.9% equity ratio

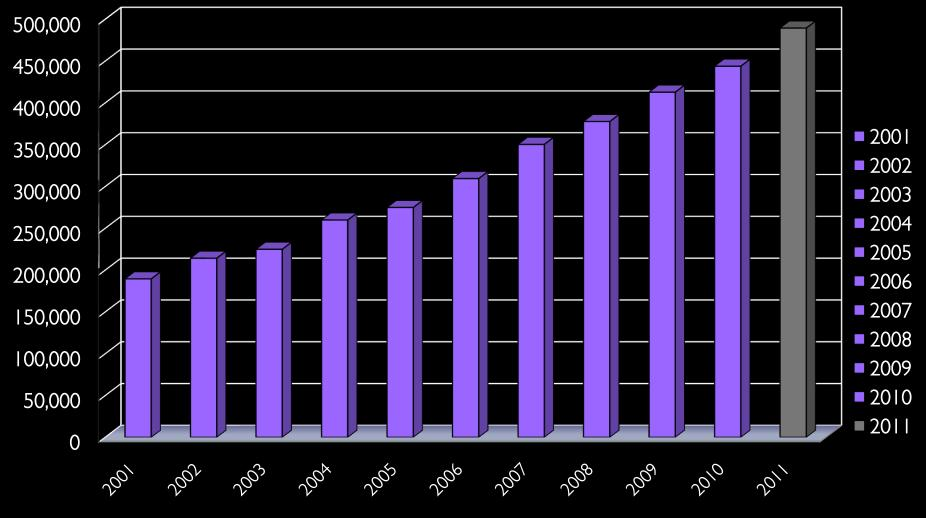


Financial Highlights



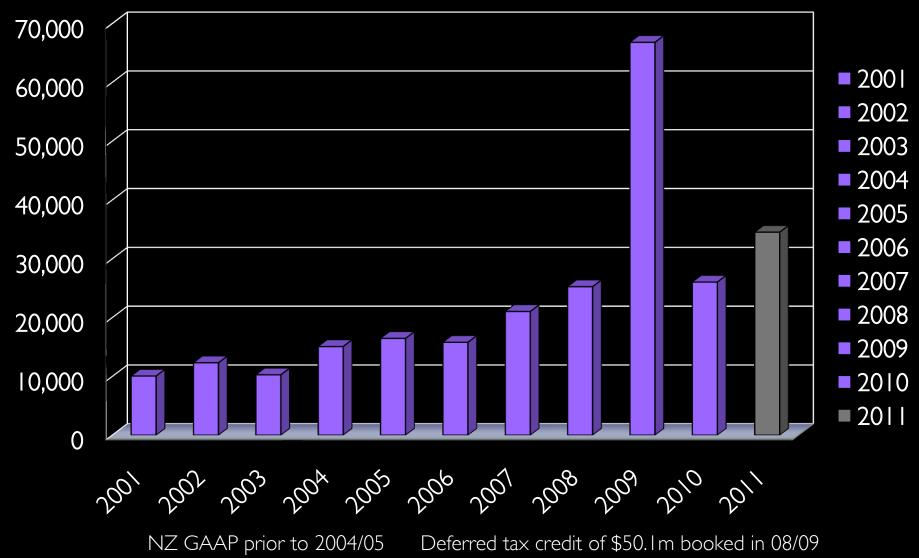
	\$000's	\$000's	
12 months ended	30/6/11	30/6/10	%
Group Revenue	489,330	443,710	10.3%
EBITDA	57,091	46,320	23.3%
EBIT	45,638	35,534	28.4%
NPBT	39,985	30,208	32.4%
NPAT	34,499	26,015	32.6%

Group Revenue to 30 June NZ\$000's



NZ GAAP prior to 2004-2005

Net Profit after tax to 30 June NZ\$000's

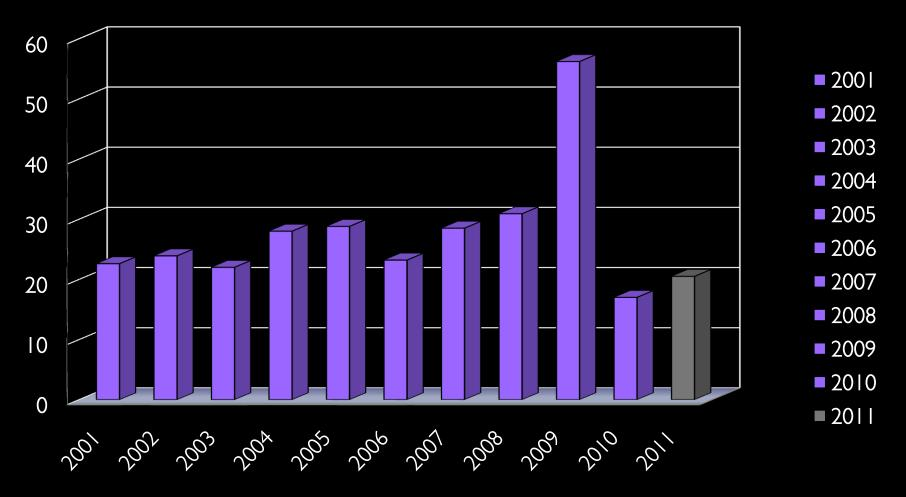


More Highlights

12 months ended	30/6/11	30/6/10	%
Net Operating Cash Flows	43,319	12,872	236.5%
Net Investing Cash Flows	(13,853)	(10,194)	
Net Financing Cash Flows	(27,150)	(19,772)	
Net Debt \$000's	36,873	45,437	-18.8%
Equity Ratio	60.9%	61.4%	
Return on Shareholders Funds	20.5%	17.0%	
Earnings per share	9.02c	6.80c	32.65%
Total dividend per share	4.50c	4.00c	+12.5%

Return on Average Shareholders Funds

RETURN %



2009 to 2011 returns impacted by deferred tax credit of \$50.1m booked in 08/09

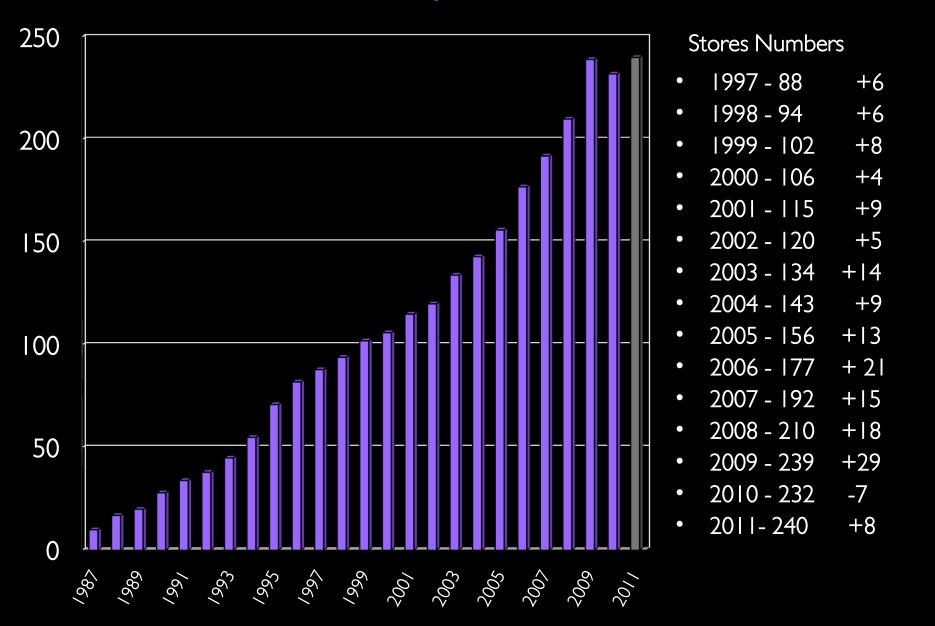


Store Expansion

Growth Philosophy

Controlled Profitable Growth with an emphasis on improving existing operations

Total Jewellery Stores



12 months ended	30/6/11	30/6/10
New Stores Opened		
Australia	6	2
New Zealand	I	0
Canada	4	3
USA	0	0
Total Opened		5
Stores closed during year	3	

12 months ended

30/6/11 30/6/10

Total Stores Operating

Australia	146	4
New Zealand	52	53
Canada	33	29
USA	9	9
Total	240	232

Australasian Expansion

NZ Expansion

Stores Operating	30/6/11	52
Planned for 11/12	l store	53
Planned for 12/13	l store	54
Planned for 13/14	l store	55

Australian Expansion

Stores operating30/6/11146Planned for 11/129 stores155Planned for 12/1310 stores165Planned for 13/1410 stores175

180 store locations have been identified as suitable locations



Canadian Expansion

- Stores Operating
- Planned for 11/12
- Planned for 12/13

30/6/113310 stores4310 stores53

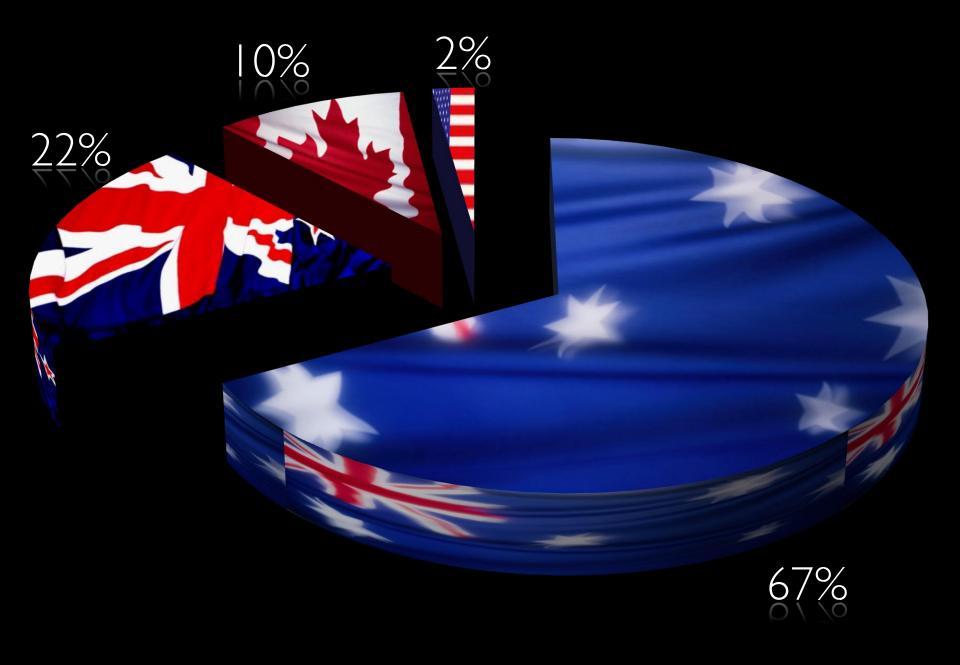
• Planned for 13/14 10 stores 63

100 store locations have been identified as suitable locations

Store Refurbishment Plans



Segment Revenue



Segment Results Australasia

NZ \$000's	2011	2010	%
Revenue	326,805	292,985	11.5%
EBIT	50,833	47,246	7.6.%
As a % of Revenue	15.6%	16.1%	

NZ \$000's	2011	2010	%
Revenue	101,742	95,811	6.2%
EBIT	18,577	16,050	15.7%
As a % of Revenue	18.3%	16.8%	

Segment Result North America

NZ \$000's	2011	2010	%
Revenue	48,144	39,398	22.2%
EBIT	(215)	(1,629)	86.8%
As a % of Revenue	(0.4%)	(4.1%)	
NZ \$000's	2011	2010	%
Revenue	10,630	14,768	(28%)
EBIT	(4,477)	(8,734)	48.7%
	(42.1%)	(59.1%)	

Sales 2010-2011

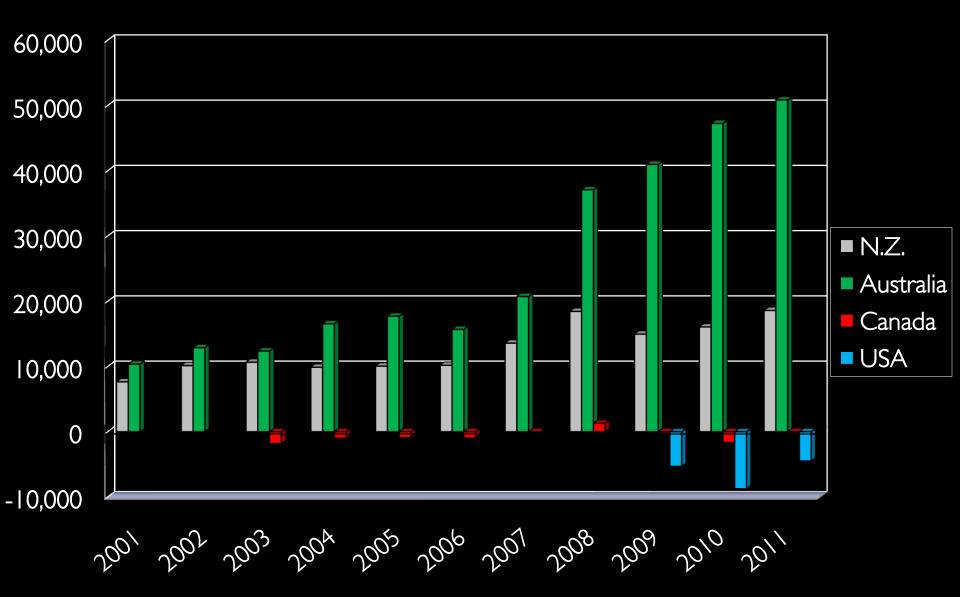
12 Months Sales to 30 June 2011

All figures in Local Currency

Country	2010	2011	+/-
AUS same Stores	\$232.431m	\$243.459m	4.7%
NZ same Stores	\$94.803m	\$99.901m	5.4%
CAN same stores	\$27.186m	\$30.466m	12.1%
US stores	\$6.769m	\$8.145m	20.3%
AUS all stores	\$236.314m	\$251.016m	6.2%
NZ all stores	\$95.811m	\$101.742m	6.2%
CAN all stores	\$29.998m	\$36.818m	22.7%
US all stores	\$10.574m	\$8.105m	-23.3%

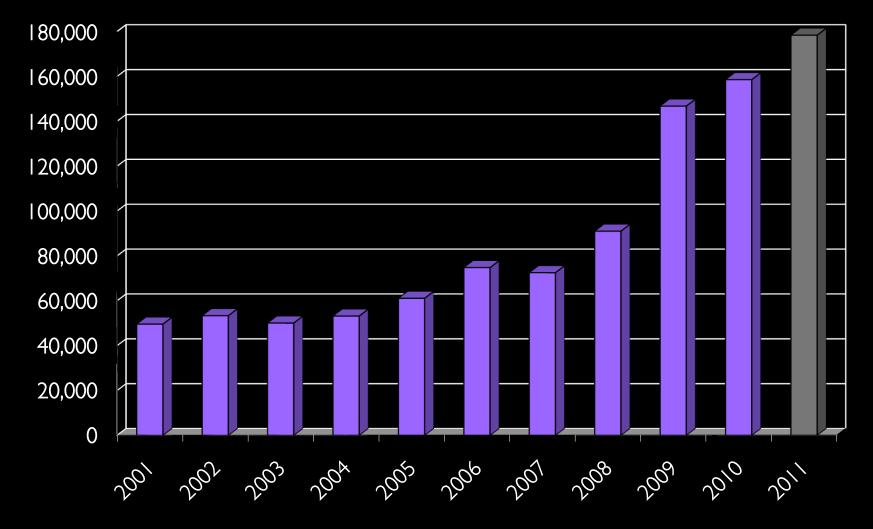


EBIT Contributions NZ\$000's



Shareholder Funds

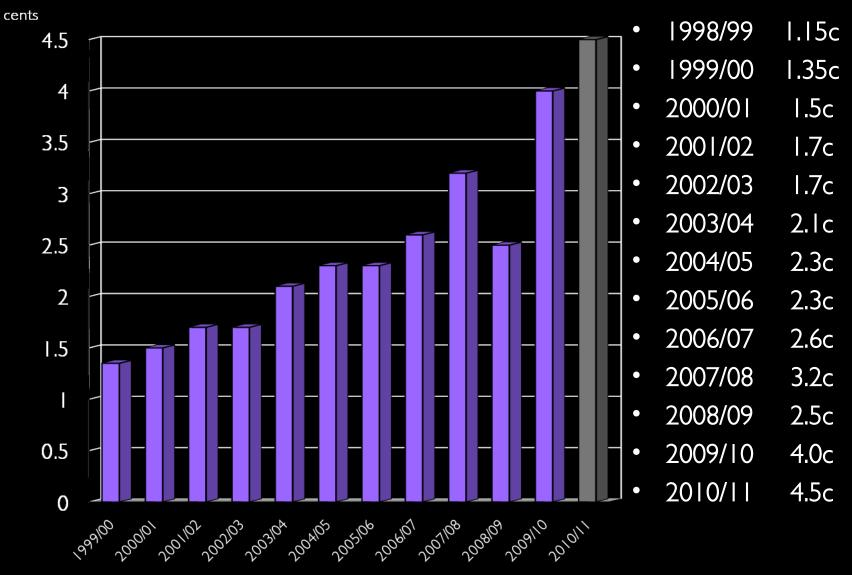
Shareholders' Funds NZ\$000's



NZ GAAP prior to 2004-05

Dividends

Full Year Dividend Trend (Not including Special Dividend)



Note: due to the share split in 2007, prior years have also been divided by 10 for comparative purposes



Full Year Results 30 June 2011 Michael Hill International Limited